

Manufacturer:

Outlet

CMS-WHT-103803 + CMS-WHT-103305

SPECIFICATION DATA SHEET

Material:

BOM doc.NO.

PRODUCT DETAILS			
	Туре:	Wall Hung Basin with half Pedestal	
	Colour:	White	

Ceramic - Vitreous China

ESW/02/2018/009

Diameter of the tap hole 35 \emptyset +2 -1 mm, Technical Details: ID of waste outlet hole 45 \emptyset +2 -1 mm

Essco

Cosmo

Horizontal

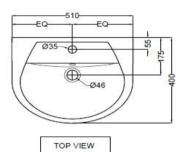
Horizontal distance between the center line of the tap hole and the center line of the waste outlet hole ≤ 120 mm

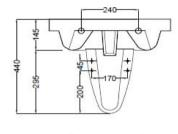
ARTICLE NAME: WALL HUNG BASIN

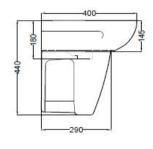




TECHNICAL DIMENSIONS







SIDE VIEW

ALL DIMENSIONS ARE IN MM.

ESW/02/2018/013

PRODUCT DIMENSIONS				USP	
Length (mm)	Width (mm)	Height (mm)	Net weight (kg)	With Tap Hole, Packed with Overflow Hole Cap and Fixing Accessories	
510	400	440	15.8	With Tap Hole, Packed with Overhow Hole Cap and Fixing Accessories	
ACCESSORIES PROVIDED					
Overflow hole Cap				ZPS-WHT-9012	
Basin fixing screw				ZPS-MST-RB03	
Pedestal fixing screw				ZPS-SNS-FB05	

BACK VIEW

CARE AND CLEANING GUIDELINES

- * Vitreous china sanitary ware products are fragile in nature and need to be handled with care (to avoid personal injury) at all times during its storage, handling, installation and use thereafter.
- ★ The product is heavy and it is recommended that two persons hold it while it is being fixed.
- ★ Carefully inspect the new product for damage before installation.
- \bigstar Risk of product damage. Over tightening may cause breakage or chipping of vitreous china.
- \bigstar Risk of external leakage. Do not lift or rock the bowl after placement.
- \bigstar Always test your cleaning solution on an inconspicuous area on the product before applying it to the entire surface.
- ★ Do not allow cleaners to sit or soak on the product.
- ★ Use a soft, dampened sponge or cloth to clean. Never use abrasive material like a bristle brush or scouring pad.
- ★ Clean Chrome, stainless steel surfaces once a week. Do not use cleaners containing chloride on chrome, stainless steel. If used, rinse the surface immediately to prevent corrosion.
- * Wherever chrome plating is used on the products, use only warm water to clean and then dry with a soft cloth.

CERTIFICATION

Compliance: IS 2556.4:2004, IS 2556.1:1994, BS EN 14688 :2015/CE

All technical dimensions are in accordance to British standards, Bureau of Indian Standards





PACKAGING DETAIL			LOADING PALLET DETAIL					
Length (mm)	Width (mm)	Height (mm)	Gross Weight(kg)	Length (mm)	Width (mm)	leight (mm	no of pieces on pallet
Basin	560	410	200	13.2	1140	1140	2285	52
Pedestal	305	215	305	5.8	1140	1140	2285	64





Prepared By	Controlled By	Verified By	Approved By			
Designer	Quality control	Product Manager	Sanitaryware Head			
Date						
Revision/Version 1		Plotter Updated on Month	09-Jul Year 2018			