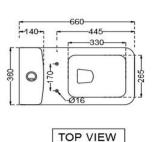
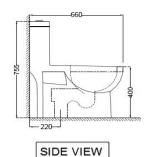
## esscobathware.com

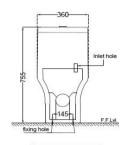
Document No. SNW/AIS/24/851S220SPPSM











BACK VIEW

General Information           Product Code         AIS-WHT-1018515220SPPSM           Brand         Essco           Colour         White           Type         Single Piece WC ( S-Trap )           Material         Ceramic-Vitreous China (VC)           Product Specification         ************************************		
Brand         Essco           Colour         White           Type         Single Piece WC ( S-Trap )           Material         Ceramic-Vitreous China (VC)           Product Specification         Product Specification           Product Product Dimension         360x660x755 mm           Bowl Opening (Inner Dimension)         265x330 mm           Product Net Weight         48 kg           Product Gross Weight         52 kg           Packaging Dimension         670x390x780 mm           Outlet         Vertical           Trap Distance         5 Trap - 220 mm           Outlet Hole Dimension         4 Internal diameter of outlet hole dia. Ø 100 ± 5 mm           Horizontal distance between the wall line and the centre line of the waste outlet hole ≤ 220 mm           Product Features         Square Shaped Design , Efficient Flushing, PP Soft Close Slim Seat Cover, Accessories Dual Flushing - 3/6 LPF, Anti germ glaze. Materia - Vitreous China (VC)           ACCESSORIES INCLUDED           Seat Cover         AIS-WHT-103S           Floor fixing screw         2PS-SNS-FB01           Clstern Fittings         2PS-WHT-FT002           Wax Seal         1PS-WHT-1401	General Information	
Colour         White           Type         Single Piece WC ( S-Trap )           Material         Ceramic-Vitreous China (VC)           Product Specification           Product Dimension         360x660x755 mm           Bowl Opening (Inner Dimension)         360x660x755 mm           Bowl Opening (Inner Dimension)         48 kg           Product Net Weight         48 kg           Product Gross Weight         52 kg           Packaging Dimension         670x390x780 mm           Outlet         Vertical           Trap Distance         5 Trap - 220 mm           Full Hole Dimension         External diameter of outlet hole dia. Ø 100 ± 5 mm           Horizontal distance between the wall line and the centre line of the waste outlet hole ≤ 220 mm           Product Features         Square Shaped Design , Efficient Flushing, PP Soft Close Slim Seat Cover, Accessories Dual Flushing - 3/6 LPF, Anti germ glaze. Material - Vitreous China (VC)           ACCESSORIES INCLUDED           Seat Cover         AIS-WHT-103S           Floor fixing screw         ZPS-SNS-FB01           Cistern Fittings         ZCF-WHT-FT002           Wax Seal         ZPS-WHT-1401	Product Code	AIS-WHT-101851S220SPPSM
Type         Single Piece WC ( 5-Trap )           Material         Ceramic-Vitreous China (VC)           Product Specification         Froduct Dimension         360x660x755 mm           Bowl Opening (Inner Dimension)         265x330 mm           Product Net Weight         48 kg           Product Gross Weight         52 kg           Packaging Dimension         670x390x780 mm           Outlet         Vertical           Trap Distance         5 Trap - 220 mm           External diameter of outlet hole dia. Ø 100 ± 5 mm           Outlet Hole Dimension         Square Shaped Design , Efficient Flushing, PP Soft Close Slim Seat Cover, Accessories Dual Flushing - 3/6 LPF, Anti germ glaze. Material - Vitreous China (VC)           ACCESSORIES INCLUDED           Seat Cover         AIS-WHT-103S           Floor fixing screw         ZPS-SNS-FB01           Cistern Fittings         ZCF-WHT-FT002           Wax Seal         ZPS-WHT-1401	Brand	Essco
Material         Ceramic-Vitreous China (VC)           Product Specification         360x660x755 mm           Bowl Opening (Inner Dimension)         265x330 mm           Product Net Weight         48 kg           Product Gross Weight         52 kg           Packaging Dimension         670x390x780 mm           Outlet         Vertical           Trap Distance         5 Trap - 220 mm           External diameter of outlet hole dia. Ø 100 ± 5 mm           Outlet Hole Dimension         Square Shaped Design , Efficient Flushing, PP Soft Close Slim Seat Cover, Accessories Dual Flushing - 3/6 LPF, Anti germ glaze. Material - Vitreous China (VC)           ACCESSORIES INCLUDED           Seat Cover         AIS-WHT-103S           Floor fixing screw         ZPS-SNS-FB01           Cistern Fittings         ZCF-WHT-FT002           Wax Seal         ZPS-WHT-1401	Colour	White
Product Specification           Product Dimension         360x660x755 mm           Bowl Opening (Inner Dimension)         265x330 mm           Product Net Weight         48 kg           Product Gross Weight         52 kg           Packaging Dimension         670x390x780 mm           Outlet         Vertical           Trap Distance         5 Trap - 220 mm           External diameter of outlet hole dia. Ø 100 ± 5 mm           Horizontal distance between the wall line and the centre line of the waste outlet hole ≤ 220 mm           Product Features         Square Shaped Design , Efficient Flushing, PP Soft Close Slim Seat Cover, Accessories Dual Flushing - 3/6 LPF, Anti germ glaze. Material - Vitreous China (VC)           ACCESSORIES INCLUDED         AIS-WHT-103S           Floor fixing screw         AIS-WHT-103S           Floor fixing screw         ZPS-NS-FB01           Cistern Fittings         ZCF-WHT-FT002           Wax Seal         ZPS-WHT-1401	Туре	Single Piece WC ( S-Trap )
Product Dimension 360x660x755 mm  Bowl Opening (Inner Dimension) 265x330 mm  Product Net Weight 48 kg  Product Gross Weight 52 kg  Packaging Dimension 670x390x780 mm  Outlet Vertical  Trap Distance 5 Trap - 220 mm  External diameter of outlet hole dia. Ø 100 ± 5 mm  Horizontal distance between the wall line and the centre line of the waste outlet hole ≤ 220 mm  Product Features Square Shaped Design , Efficient Flushing, PP Soft Close Slim Seat Cover, Accessories Dual Flushing - 3/6 LPF, Anti germ glaze. Material - Vitreous China (VC)  ACCESSORIES INCLUDED  Seat Cover AIS-WHT-1035  Floor fixing screw 2PS-SNS-FB01  Cistern Fittings 2CF-WHT-FT002  Was Seal 2PS-WHT-1401	Material	Ceramic-Vitreous China (VC)
Bowl Opening (Inner Dimension)     265x330 mm       Product Net Weight     48 kg       Product Gross Weight     52 kg       Packaging Dimension     670x390x780 mm       Outlet     Vertical       Trap Distance     5 Trap - 220 mm       External diameter of outlet hole dia. Ø 100 ± 5 mm     External diameter of outlet hole dia. Ø 100 ± 5 mm       Horizontal distance between the wall line and the centre line of the waste outlet hole ≤ 220 mm       Product Features     Square Shaped Design , Efficient Flushing, PP Soft Close Slim Seat Cover, Accessories Dual Flushing - 3/6 LPF, Anti germ glaze. Material - Vitreous China (VC)       ACCESSORIES INCLUDED       Seat Cover     AIS-WHT-103S       Floor fixing screw     ZPS-SNS-FB01       Cistern Fittings     ZCF-WHT-FT002       Wax Seal     ZPS-WHT-1401	Product Specification	
Product Net Weight 48 kg  Product Gross Weight 52 kg  Packaging Dimension 670x390x780 mm  Outlet Vertical  Trap Distance 5 Trap - 220 mm  External diameter of outlet hole dia. Ø 100 ± 5 mm  Horizontal distance between the wall line and the centre line of the waste outlet hole ≤ 220 mm  Product Features Square Shaped Design , Efficient Flushing, PP Soft Close Slim Seat Cover, Accessories Dual Flushing - 3/6 LPF, Anti germ glaze. Material - Vitreous China (VC)  ACCESSORIES INCLUDED  Seat Cover AIS-WHT-103S  Floor fixing screw ZPS-SNS-FB01  Cistern Fittings ZCF-WHT-FT002  Wax Seal 2 ZPS-WHT-1401	Product Dimension	360x660x755 mm
Product Gross Weight       52 kg         Packaging Dimension       670x390x780 mm         Outlet       Vertical         Trap Distance       5 Trap - 220 mm         External diameter of outlet hole dia. Ø 100 ± 5 mm         Horizontal distance between the wall line and the centre line of the waste outlet hole ≤ 220 mm         Product Features       Square Shaped Design , Efficient Flushing, PP Soft Close Slim Seat Cover, Accessories Dual Flushing - 3/6 LPF, Anti germ glaze. Material - Vitreous China (VC)         ACCESSORIES INCLUDED         Seat Cover       AIS-WHT-103S         Floor fixing screw       ZPS-SNS-FB01         Cistern Fittings       ZCF-WHT-FT002         Wax Seal       ZPS-WHT-1401	Bowl Opening (Inner Dimension)	265x330 mm
Packaging Dimension 670x390x780 mm  Outlet Vertical  Trap Distance S Trap - 220 mm  External diameter of outlet hole dia. Ø 100 ± 5 mm  Horizontal distance between the wall line and the centre line of the waste outlet hole ≤ 220 mm  Square Shaped Design , Efficient Flushing, PP Soft Close Slim Seat Cover, Accessories Dual Flushing - 3/6 LPF, Anti germ glaze. Material - Vitreous China (VC)  ACCESSORIES INCLUDED  Seat Cover AIS-WHT-103S  Floor fixing screw ZPS-SNS-FB01  Cistern Fittings ZCF-WHT-FT002  Wax Seal ZPS-WHT-1401	Product Net Weight	48 kg
Outlet     Vertical       Trap Distance     5 Trap - 220 mm       Outlet Hole Dimension     External diameter of outlet hole dia. Ø 100 ± 5 mm       Horizontal distance between the wall line and the centre line of the waste outlet hole ≤ 220 mm       Product Features     Square Shaped Design , Efficient Flushing, PP Soft Close Slim Seat Cover, Accessories Dual Flushing - 3/6 LPF, Anti germ glaze. Material - Vitreous China (VC)       ACCESSORIES INCLUDED       Seat Cover     AIS-WHT-103S       Floor fixing screw     ZPS-SNS-FB01       Cistern Fittings     ZCF-WHT-FT002       Wax Seal     ZPS-WHT-1401	Product Gross Weight	52 kg
Trap Distance  S Trap - 220 mm  External diameter of outlet hole dia. Ø 100 ± 5 mm  Horizontal distance between the wall line and the centre line of the waste outlet hole ≤ 220 mm  Square Shaped Design , Efficient Flushing, PP Soft Close Slim Seat Cover, Accessories Dual Flushing - 3/6 LPF, Anti germ glaze. Material - Vitreous China (VC)  ACCESSORIES INCLUDED  Seat Cover AIS-WHT-103S  Floor fixing screw ZPS-SNS-FB01  Cistern Fittings ZCF-WHT-FT002  Wax Seal ZPS-WHT-1401	Packaging Dimension	670x390x780 mm
External diameter of outlet hole dia. Ø 100 ± 5 mm  Horizontal distance between the wall line and the centre line of the waste outlet hole ≤ 220 mm  Square Shaped Design , Efficient Flushing, PP Soft Close Slim Seat Cover, Accessories Dual Flushing - 3/6 LPF, Anti germ glaze. Material - Vitreous China (VC)  ACCESSORIES INCLUDED  Seat Cover AIS-WHT-103S  Floor fixing screw ZPS-SNS-FB01  Cistern Fittings ZCF-WHT-FT002  Wax Seal ZPS-WHT-1401	Outlet	Vertical
Outlet Hole Dimension       Horizontal distance between the wall line and the centre line of the waste outlet hole ≤ 220 mm         Product Features       Square Shaped Design , Efficient Flushing, PP Soft Close Slim Seat Cover, Accessories Dual Flushing - 3/6 LPF, Anti germ glaze. Material - Vitreous China (VC)         ACCESSORIES INCLUDED         Seat Cover       AIS-WHT-103S         Floor fixing screw       ZPS-SNS-FB01         Cistern Fittings       ZCF-WHT-FT002         Wax Seal       ZPS-WHT-1401	Trap Distance	S Trap - 220 mm
Horizontal distance between the wall line and the centre line of the waste outlet hole ≤ 220 mm  Square Shaped Design , Efficient Flushing, PP Soft Close Slim Seat Cover, Accessories Dual Flushing - 3/6 LPF, Anti germ glaze. Material - Vitreous China (VC)  ACCESSORIES INCLUDED  Seat Cover AIS-WHT-103S  Floor fixing screw ZPS-SNS-FB01  Cistern Fittings ZCF-WHT-FT002  Wax Seal ZPS-WHT-1401	Outlet Hole Dimension	External diameter of outlet hole dia. Ø 100 ± 5 mm
Product Features Product Science Product Science Product Produc		Horizontal distance between the wall line and the centre line of the waste outlet hole ≤ 220 mm
Seat Cover AIS-WHT-103S Floor fixing screw ZPS-SNS-FB01 Cistern Fittings ZCF-WHT-FT002 Wax Seal ZPS-WHT-1401	Product Features	PP Soft Close Slim Seat Cover, Accessories Dual Flushing - 3/6 LPF, Anti germ glaze.
Floor fixing screw ZPS-SNS-FB01 Cistern Fittings ZCF-WHT-FT002 Wax Seal ZPS-WHT-1401	ACCESSORIES INCLUDED	
Cistern Fittings ZCF-WHT-FT002 Wax Seal ZPS-WHT-1401	Seat Cover	AIS-WHT-103S
Wax Seal ZPS-WHT-1401	Floor fixing screw	ZPS-SNS-FB01
	Cistern Fittings	ZCF-WHT-FT002
CARF AND CLEANING GUIDFLINES	Wax Seal	ZPS-WHT-1401
	CARE AND CLEANING GUIDELINES	

- vitreous china sanitary ware products are fragile in nature and need to be handled with care (to avoid personal injury) at all times during its storage, handling, installation and use thereafter.
- The product is heavy and it is recommended that two persons hold it while it is being fixed.
- ¬ Carefully inspect the new product for damage before installation.
- Risk of product damage. Over tightening may cause breakage or chipping of vitreous china.
- ¬ Risk of external leakage. Do not lift or rock the bowl after placement.
- n Always test your cleaning solution on an inconspicuous area on the product before applying it to the entire surface.
- Do not allow cleaners to sit or soak on the product.
- Use a soft, dampened sponge or cloth to clean. Never use abrasive material like a bristle brush or scouring pad.
- Wipe surfaces clean and rinse completely with water immediately after applying cleaners.
- Clean Chrome, stainless steel surfaces once a week. Do not use cleaners containing chloride on chrome, stainless steel. If used, rinse the surface immediately to prevent corrosion.
- h Wherever chrome plating is used on the products, use only warm water to clean and then dry with a soft cloth.

## QUALITY MANAGEMENT SYSTEM - ISO 9001





DISCLAIMER: Our every effort has been made to ensure factual accuracy, the information presented subject to changes due to requirements in different sites, markets and/ or countries. All dimensions are in mm (Tolerance ± 5 MM). Jaquar reserves the right to make the necessary amendments at any time without prior notice. # For Installation Refer Actual Product