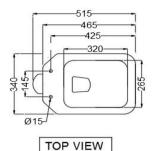
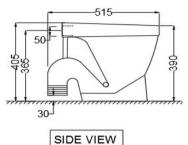
esscobathware.com

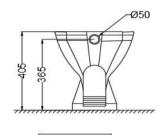
Document No. SNW/AIS/24/551SSPPSM











BACK VIEW

VIEW				
------	--	--	--	--

General Information			
Product Code	AIS-WHT-101551SSPPSM		
Brand	Essco		
Colour	White		
Туре	EWC S-Trap		
Material	Ceramic-Vitreous China (VC)		
Product Specification			
Product Dimension	340x515x405 mm		
Bowl Opening (Inner Dimension)	265x320 mm		
Product Net Weight	13 kg		
Product Gross Weight	16.5 kg		
Packaging Dimension	555x405x410 mm		
Outlet	Vertical		
Trap Distance	S Trap		
Inlet Hole And Outlet Hole Dimension	Internal diameter of inlet hole dia. Ø 50 ± 3 mm		
	External diameter of outlet hole dia. Ø 100 ± 5 mm		
	Vertical distance between the Floor and the centre line of the inlet hole ≤ 365 mm		
Product Features	Rectangle design,PP Soft Close Slim Seat cover, Packed with Accessories, Dual Flushing- 3/6 LPF, Anti germ glaze Material - Vitreous China (VC)		
ACCESSORIES INCLUDED			
Seat Cover	AIS-WHT-103S		
Outlet gasket	ZPS-BLK-GK02		
Floor fixing screw	ZPS-SNS-FB01		
ACCESSORIES RECOMMENDATION			
Wall Hung Cistern	WHE-WHT-183L		

- ¬ Vitreous china sanitary ware products are fragile in nature and need to be handled with care (to avoid personal injury) at all times during its storage, handling, installation and use thereafter.
- ¬ The product is heavy and it is recommended that two persons hold it while it is being fixed.
- ¬ Carefully inspect the new product for damage before installation.
- Risk of product damage. Over tightening may cause breakage or chipping of vitreous china.
- Risk of external leakage. Do not lift or rock the bowl after placement.
- a Always test your cleaning solution on an inconspicuous area on the product before applying it to the entire surface.
- Do not allow cleaners to sit or soak on the product.
- Use a soft, dampened sponge or cloth to clean. Never use abrasive material like a bristle brush or scouring pad.
- Wipe surfaces clean and rinse completely with water immediately after applying cleaners.
- Clean Chrome, stainless steel surfaces once a week. Do not use cleaners containing chloride on chrome, stainless steel. If used, rinse the surface immediately to prevent corrosion.
- $\neg$  Wherever chrome plating is used on the products, use only warm water to clean and then dry with a soft cloth.

## **QUALITY MANAGEMENT SYSTEM - ISO 9001**





DISCLAIMER: Our every effort has been made to ensure factual accuracy, the information presented subject to changes due to requirements in different sites, markets and/ or countries. All dimensions are in mm (Tolerance ± 5 MM). Jaquar reserves the right to make the necessary amendments at any time without prior notice.