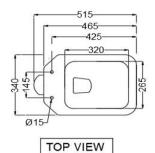
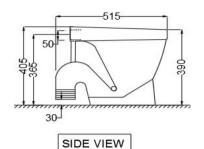
esscobathware.com

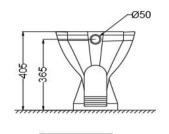
Document No. SNW/AIS/24/551SNPPSM











BACK VIEW

	83	
General	Information	n

	Product Code	AIS-WHT-101551SNPPSM
	Brand	Essco
	Colour	White
ŀ	Туре	EWC S-Trap
Ī	Material	Ceramic-Vitreous China (VC)

Product Specification Product Dimension

Bowl Opening (Inner Dimension)

Product Net Weight	13 kg
Product Gross Weight	16.5 kg
Packaging Dimension	555x405x410 mm
Outlet	Vertical
Trap Distance	S Trap
	Internal diameter of inlet hole dia. Ø 50 ± 3 mm
Inlet Hole And Outlet Hole	External diameter of outlet hole dia. Ø 100 ± 5 mm
Dimension	Vertical distance between the Floor and the centre line of the inlet hole ≤ 365 mm
Product Features	Rectangle design,PP Normal Seat cover, Packed with Accessories, Dual Flushing- 3/6 LPF, Anti germ glaze Material - Vitreous China (VC)

ACCESSORIES INCLUDED

Seat Cover	AIS-WHT-103N	
Outlet gasket	ZPS-BLK-GK02	
Floor fixing screw	ZPS-SNS-FB01	

ACCESSORIES RECOMMENDATION

Wall Hung Cistern WHE-WHT-183L

CARE AND CLEANING GUIDELINES

- Vitreous china sanitary ware products are fragile in nature and need to be handled with care (to avoid personal injury) at all times during its storage, handling, installation and use thereafter.
- ¬ The product is heavy and it is recommended that two persons hold it while it is being fixed.

340x515x405 mm

265x320 mm

- ¬ Carefully inspect the new product for damage before installation.
- ¬ Risk of product damage. Over tightening may cause breakage or chipping of vitreous china.
- ¬ Risk of external leakage. Do not lift or rock the bowl after placement.
- \neg Always test your cleaning solution on an inconspicuous area on the product before applying it to the entire surface.
- ¬ Do not allow cleaners to sit or soak on the product.
- ¬ Use a soft, dampened sponge or cloth to clean. Never use abrasive material like a bristle brush or scouring pad.
- ¬ Wipe surfaces clean and rinse completely with water immediately after applying cleaners.
- Clean Chrome, stainless steel surfaces once a week. Do not use cleaners containing chloride on chrome, stainless steel. If used, rinse the surface immediately to prevent corrosion.
- \neg Wherever chrome plating is used on the products, use only warm water to clean and then dry with a soft cloth.

QUALITY MANAGEMENT SYSTEM - ISO 9001





DISCLAIMER: Our every effort has been made to ensure factual accuracy, the information presented subject to changes due to requirements in different sites, markets and/ or countries. All dimensions are in mm (Tolerance ± 5 MM). Jaquar reserves the right to make the necessary amendments at any time without prior notice.