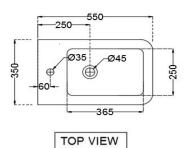
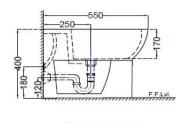
esscobathware.com

Document No. SNW/AIS/24/151

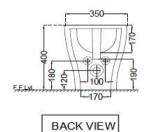








SIDE VIEW



General Information
Product Code

Product Code	AIS-WHT-101151
Brand	Essco
Colour	White
Туре	Floor Mounted Bidet
Material	Ceramic-Vitreous China

Product Specification Product Dimension

Bowl Inner Dimension

BOWN HITTER BITTERISION	250/1505 11111	
Product Net Weight	25.0 Kg	
Product Gross Weight	27.0 Kg	
Packaging Dimension	550x370x420 mm	
Outlet	Vertical	
	Tap hole dia. Ø 35 ± 2 mm	

Tap Hole And Outlet Hole Dimension Internal diameter of outlet hole dia. \emptyset 45 \pm 3 mm Horizontal distance between the center line of the tap hole and the center line of the waste outlet hole ≤ 190 mm

350x550x400 mm

250x365 mm

Rectangular Shape Design With More Comfort Level Bidet With Over Flow Hole And Tap Hole Product Features Anti Bacterial Glaze Material - Vitreous China (VC)

ACCESSORIES INCLUDED

Overflow hole cap	ZPS-WHT-9012B
Floor Fixing Screws	ZPS-SNS-FB01

CARE AND CLEANING GUIDELINES

- · Vitreous china sanitary ware products are fragile in nature and need to be handled with care (to avoid personal injury) at all times during its storage, handling, installation and use
- The product is heavy and it is recommended that two persons hold it while it is being fixed.
- ¬ Carefully inspect the new product for damage before installation.
- Risk of product damage. Over tightening may cause breakage or chipping of vitreous china.
- Risk of external leakage. Do not lift or rock the bowl after placement.
- \neg Always test your cleaning solution on an inconspicuous area on the product before applying it to the entire surface.
- ¬ Do not allow cleaners to sit or soak on the product.
- ¬ Use a soft, dampened sponge or cloth to clean. Never use abrasive material like a bristle brush or scouring pad.
- Wipe surfaces clean and rinse completely with water immediately after applying cleaners.
- Clean Chrome, stainless steel surfaces once a week. Do not use cleaners containing chloride on chrome, stainless steel. If used, rinse the surface immediately to prevent corrosion.
- ¬ Wherever chrome plating is used on the products, use only warm water to clean and then dry with a soft cloth.

QUALITY MANAGEMENT SYSTEM - ISO 9001





DISCLAIMER: Our every effort has been made to ensure factual accuracy, the information presented subject to changes due to requirements in different sites, markets and/ or countries. All dimensions are in mm (Tolerance ± 5 MM). Jaquar reserves the right to make the necessary amendments at any time without prior notice. # For Installation Refer Actual Product