

ECS-WHT-951SPP

SPECIFICATION DATA SHEET

	DETV	

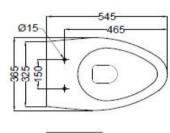
PRODUCT DETAILS				
Manufacturer :	Essco	Туре:	Wall Hung WC	
Colour:	White	Flush valves	Regular, Dual & I Flush advantages	
Outlet	Horizontal	Material:	Ceramic - Vitreous China	
	Internal diameter of inlet hole dia. Ø 55 ± 3 mm			

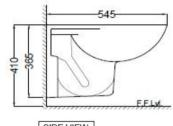
Technical Details: External diameter of outlet hole dia. Ø 100 ± 5 mm

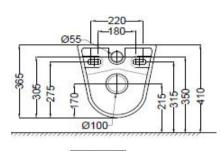
PRODUCT IMAGE



TECHNICAL DRAWING







TOP VIEW

SIDE VIEW

BACK VIEW

Product Dimension	365x545x365 mm	FEATURES			
Product Weight	14.1 kg	Complete Trap Glaze, PP Soft Close Seat cover, Packed with Accessories, Trap glaze, Dual Flushing - 3/6 LPF, Anti germ glaze.			
ACCESSORIES INCLUDED					
PP Soft Close Seat cover		ECS-WHT-103S			
Inlet & Outlet gasket		ZPS-WHT-GK01			
ACCESSORIES EXCLUDED					
	Rag bolt	ZPS-SNS-RB01 & ZPS-MST-RB01			
Concealed cistern model no		JCS-WHT-2400S,2400FS,2400WS			
CERTIFICATION					

All technical dimensions are in accordance to Bureau of Indian Standards

DISCLAIMER: Our every effort has been made to ensure factual accuracy, the information presented subject to changes due to requirements in different sites, markets and/ or countries. All dimensions are in mm (Tolerance ± 5 MM). Jaquar reserves the right to make the necessary amendments at any time without prior notice.