

CMS-WHT-103951NPP

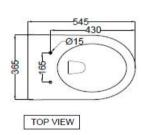
SPECIFICATION DATA SHEET

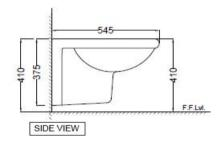
PRODUCT DETAILS				
Manufacturer :	Essco	Туре:	Wall Hung WC	
Colour:	White	Flush valves	Regular, Dual & I Flush advantages	
Outlet	Horizontal	Material:	Ceramic - Vitreous China	
Technical Details:	Internal diameter of inlet hole dia. Ø 55 ± 3 mm			
	External diameter of outlet hole dia. Ø 100 ± 5 mm			

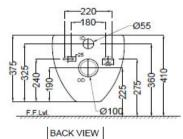
PRODUCT IMAGE



TECHNICAL DRAWING







Product Dimension	365x545x375 mm	FEATURES			
Product Weight	15.38 kg	Complete Trap Glaze,Packed with Accessories,Dual Flushing - 3/6 LPF, Anti germ glaze.			
ACCESSORIES INCLUDED					
PP Normal Close Seat cover		CMS-WHT-101N			
Inlet & Outlet gasket		ZPS-WHT-GK01			
ACCESSORIES EXCLUDED					
Rag bolt		ZPS-SNS-RB01 & ZPS-MST-RB02			
Concealed cistern model no		JCS-WHT-2400S,2400FS,2400WS			
CERTIFICATION					

All technical dimensions are in accordance to Bureau of Indian Standards

DISCLAIMER: Our every effort has been made to ensure factual accuracy, the information presented subject to changes due to requirements in different sites, markets and/ or countries. All dimensions are in mm (Tolerance ± 5 MM). Jaquar reserves the right to make the necessary amendments at any time without prior notice.